# TRI-COUNTY MAPP BEHAVIOURAL HEALTH PRIORITY MEETING



Peoria City/ County County Health Department June 13, 2016

## **Regional Health Plan**

# Tri-County Community Health Collaborative

- Membership
  - Hospitals
  - Local Health Departments
  - United Way
  - Heartland Community Health Centers

#### **Tri-County MAPP**

- Membership
  - Hospitals
  - Local Health Departments
  - United Way
  - Heartland Community Health Centers

#### PLUS.....

 Community agencies, government, school districts, non-profits, faithbased, and more

### **MAPP Steering Committee**

- Melissa Adamson, Peoria City/County Health Dept
- Hillary Aggertt, Woodford County Health Dept
- Bonnie Allen, WCHD
- Kim Barman, Hopedale Medical Complex
- Beth Derry, Peoria County ROE
- Melinda Figge, YWCA Pekin
- Lisa Fischer, Eureka College
- Amy Fox, Tazewell County Health Dept

- Nichole Frederick, City of Peoria
- Sally Gambacorta, Advocate Eureka Hospital
- Kim Keenan, gitm
- Mike Kennedy, Human Service Center
- Tricia Larson, Tazwood Center for Wellness
- Bryan Miller, Roanoke Mennonite Church
- Jim Runyon, Easter Seals, IL Partners for Human Service
- Denise Urycki, gitm

### **Regional Health Plan**

# Tri-County Community Health Collaborative

#### **Tri-County MAPP**

- Assessment
  - Regional Community Health
     Needs Assessment

- Assessment
  - Regional Community Health Needs Assessment
  - Community Themes and Strengths Assessment
  - Forces of Change Assessment
  - Local Public Health Systems
     Assessment

## **Regional Health Plan**

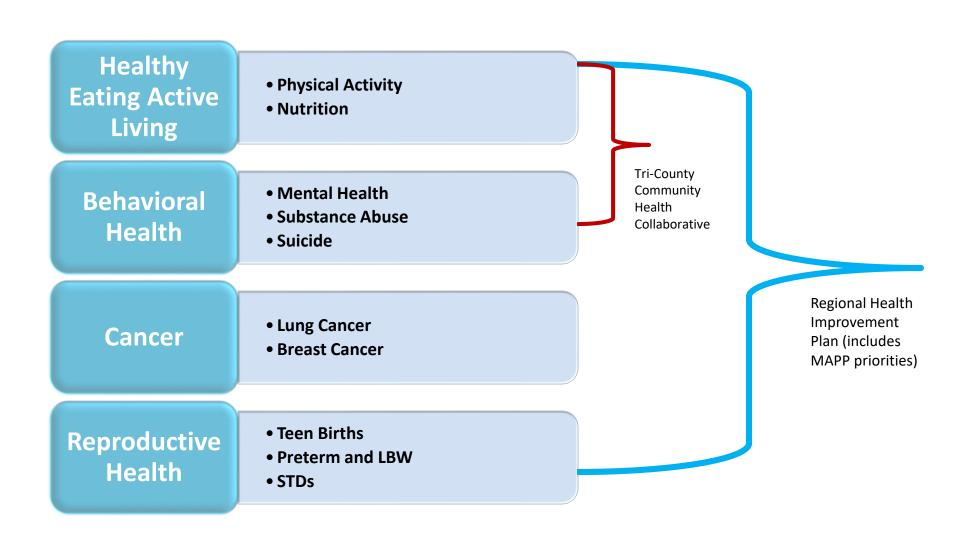
# Tri-County Community Health Collaborative

#### **Tri-County MAPP**

- Improvement Plan
  - Healthy Eating, Active Living
  - Mental Health

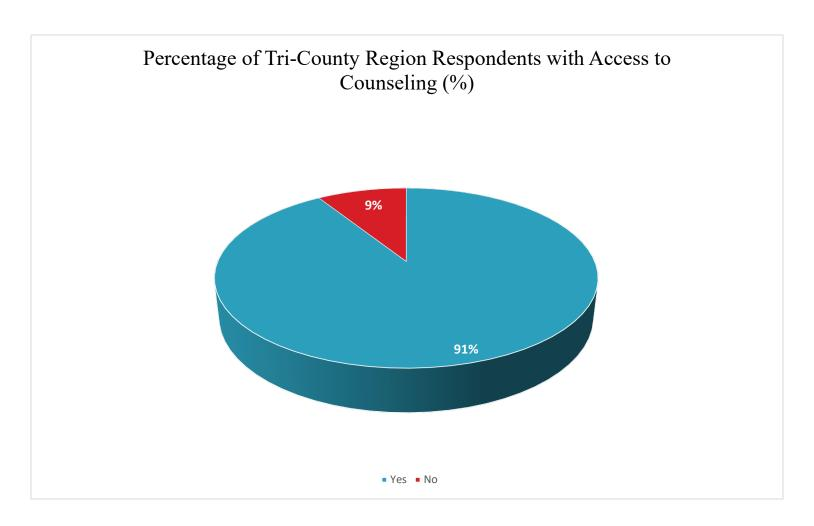
- Improvement Plan
  - Healthy Eating, Active Living
  - Behavioral Health (<u>Mental</u>
     <u>Health</u>, Substance Abuse, and Suicide)
  - Cancer (Lung and Breast)
  - Reproductive Health (Teen Births, Preterm, Low Birth weight, STIs)

### Regional Health Improvement Plan: Final

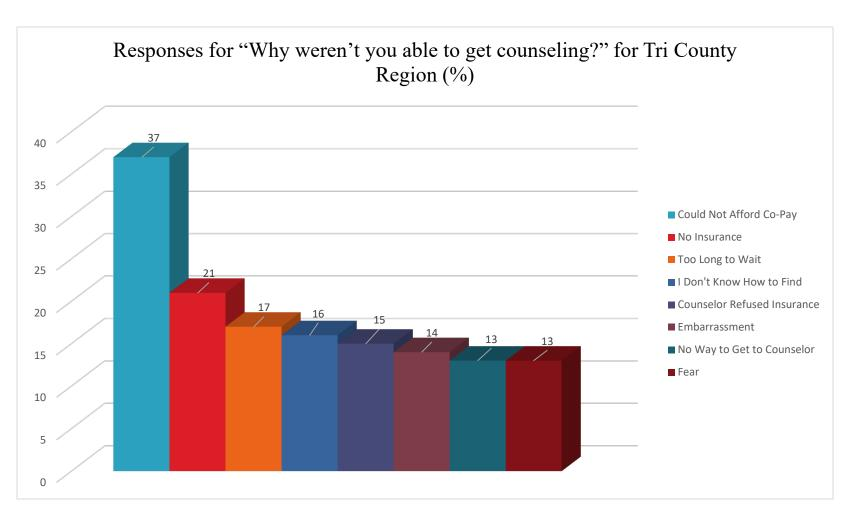


# Data Review Why Behavioral Health Was Selected

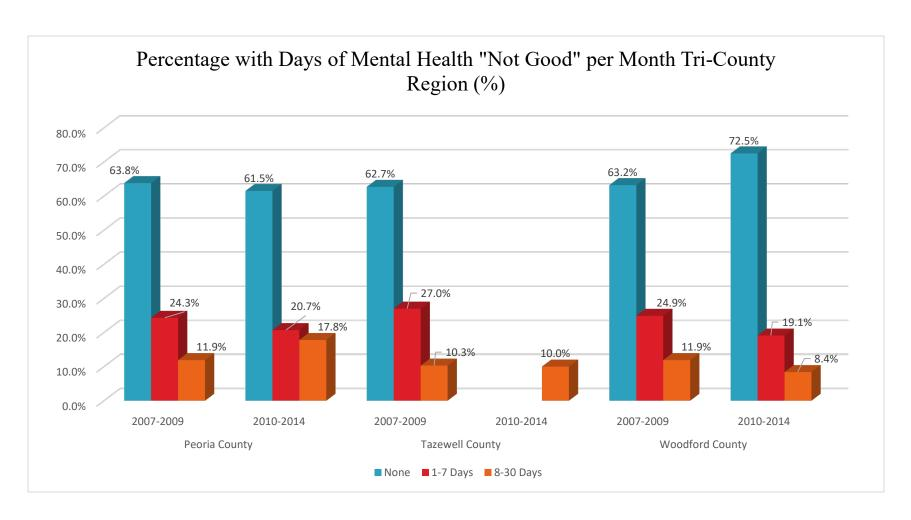
# Percentage of Tri-County Respondents with Access to Counseling



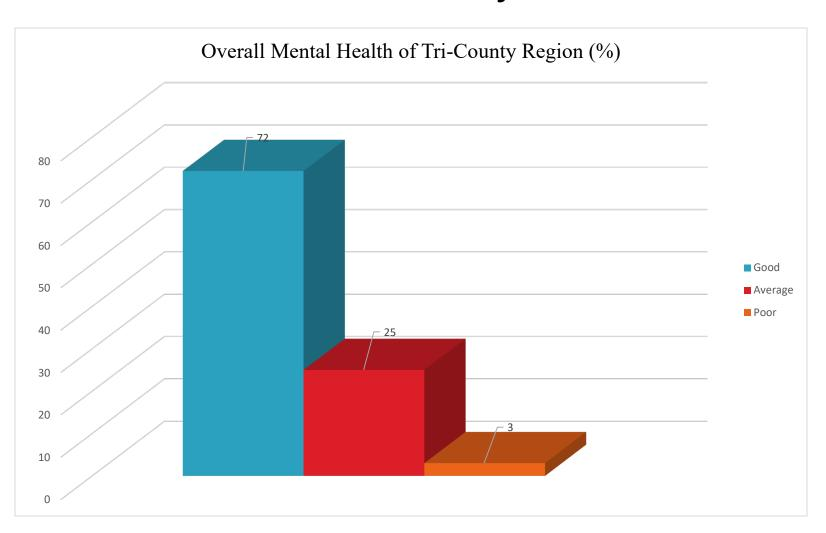
# Responses for "Why weren't you able to get counseling?" for Tri-County



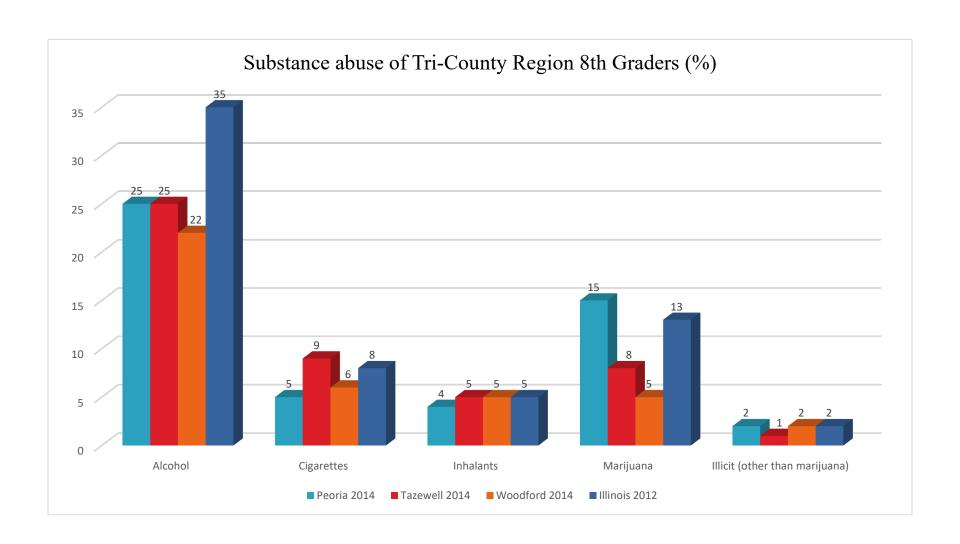
### Days of Physical Health Rated "Not Good" for the Tri-County region, by county, 2007-2009 vs 2010-2014



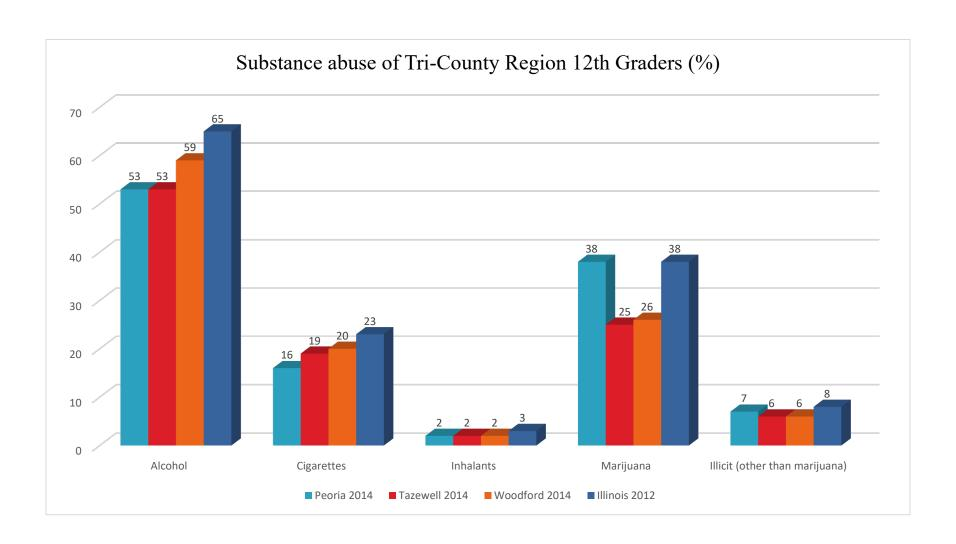
# Self Perception of Overall Mental Health for Tri-County



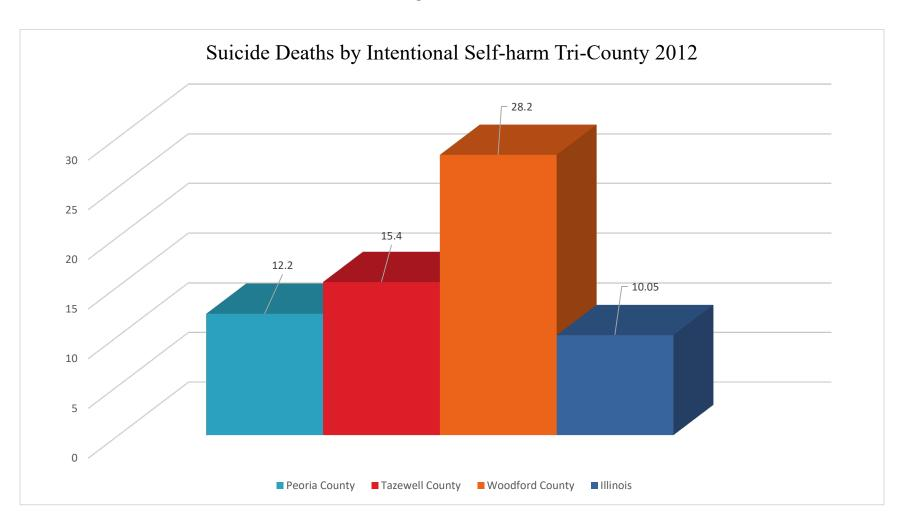
### **Drug and Alcohol Abuse 8th Graders**



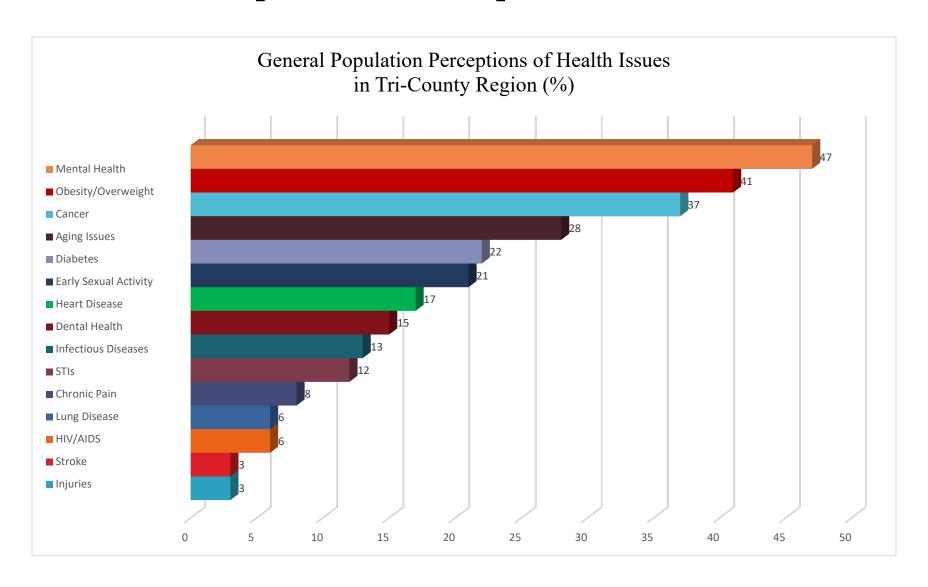
### **Drug and Alcohol Abuse 12th Graders**



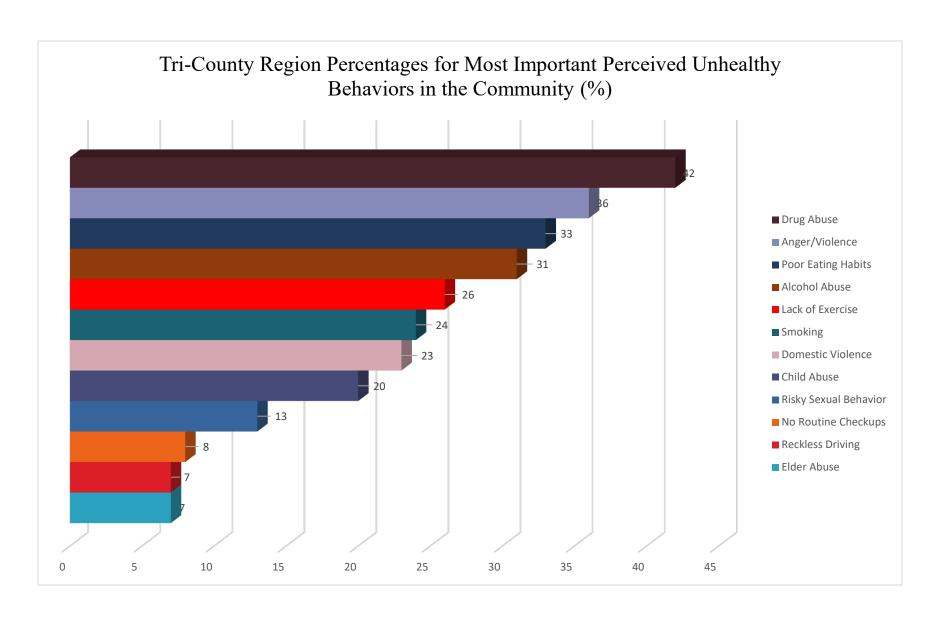
# Deaths Attributed to Suicide in Tri-County, by county, 2012



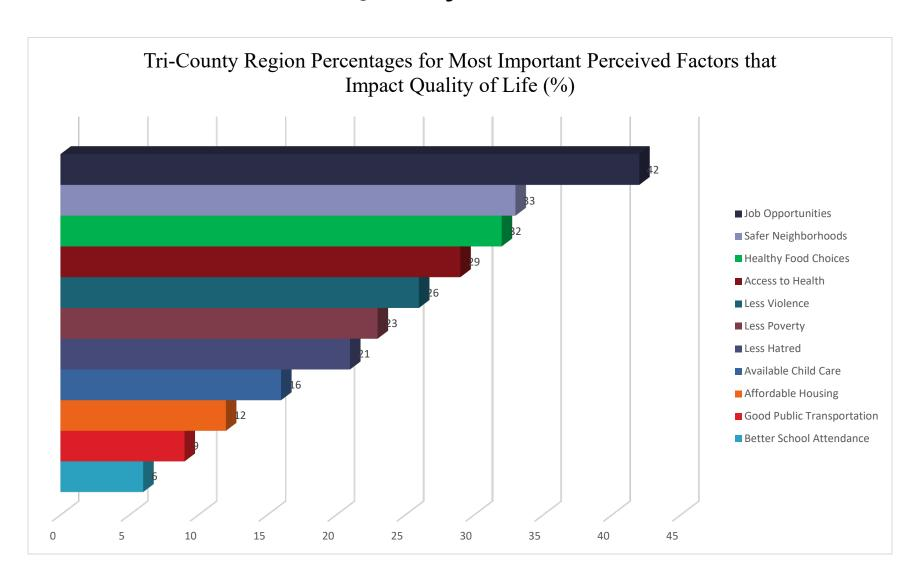
#### **General Population Perception of Health Issues**



#### **Perceptions of Unhealthy Behaviors**

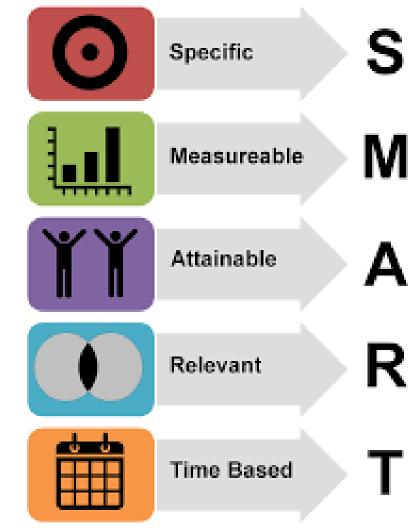


# Most Important Perceived Factors that Impact Quality of Life





### **Goal and Objectives**



D Mark Smickles, Digital Strategist, IntersectionConsulting.com

"Star Graph" icon by East Casts, from the Nounifreject cast enhances. "Estendar", "Prophe" and "Target" some the Asserting the Asserting States.

### **Healthy People 2020**

- www.healthypeople.gov
- National Initiative; led by the Federal Interagency Workgroup
  - Health and Human Service, Agriculture, Education, Housing and Urban Development, Interior, Justice, Transportation, Veterans Affairs, Environmental Protection Agency
- Science-based, 10-year objectives
- Establishes national benchmarks
- Monitors progress on health improvement

# **Additional Key Members?**

