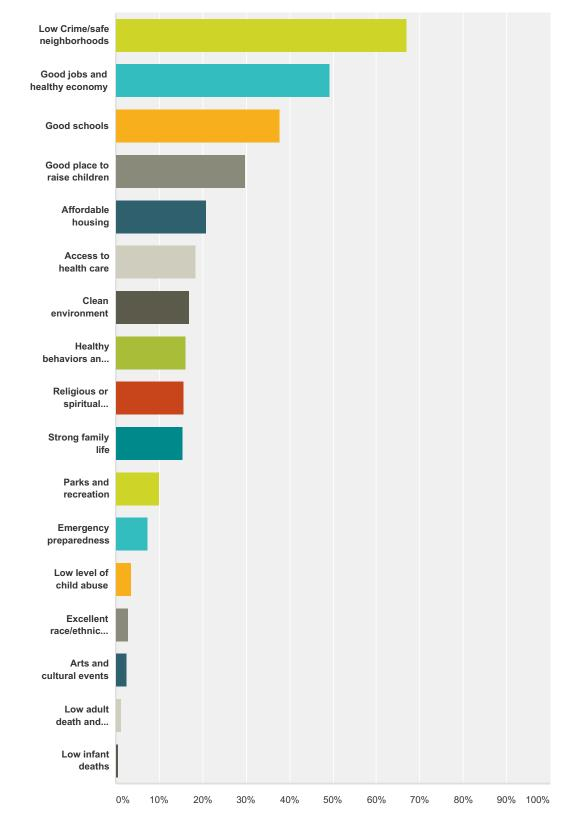
Q1 In the following list, what do you think are the three most important factors for a "Healthy Community"? (Those factors which most improve the quality of life in a community). Choose 3.

Answered: 312 Skipped: 0



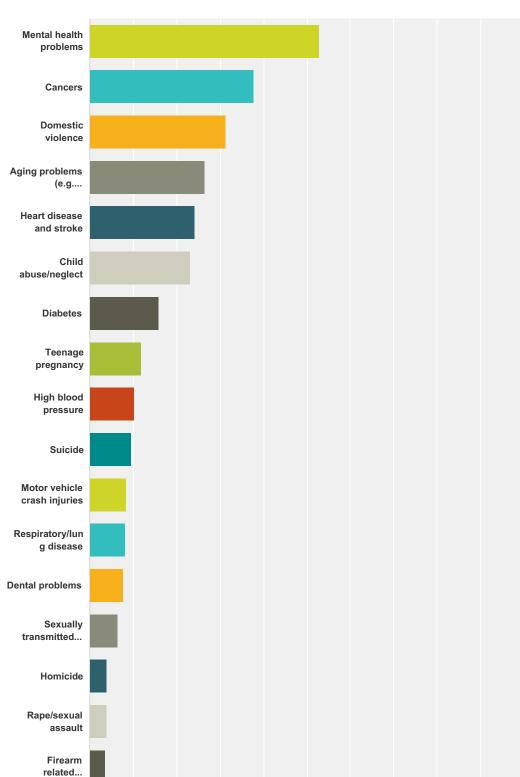
Answer Choices	Responses	
Low Crime/safe neighborhoods	66.99%	209
Good jobs and healthy economy	49.36%	154

Tri-County Community Themes and Strengths Survey

SurveyMonkey

Good schools	37.82%	118
Good place to raise children	29.81%	93
Affordable housing	20.83%	65
Access to health care	18.27%	57
Clean environment	16.99%	53
Healthy behaviors and lifestyles	16.03%	50
Religious or spiritual values	15.71%	49
Strong family life	15.38%	48
Parks and recreation	9.94%	31
Emergency preparedness	7.37%	23
Low level of child abuse	3.53%	11
Excellent race/ethnic relations	2.88%	9
Arts and cultural events	2.56%	8
Low adult death and disease rates	1.28%	4
Low infant deaths	0.64%	2
I Respondents: 312		

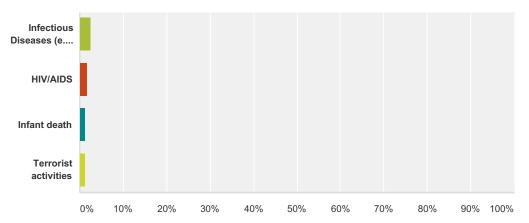
Q2 In the following list, what do you think are the three most important "health problems" in our community. (Those problems which have the greatest impact on overall community health). Choose 3.



Answered: 310 Skipped: 2

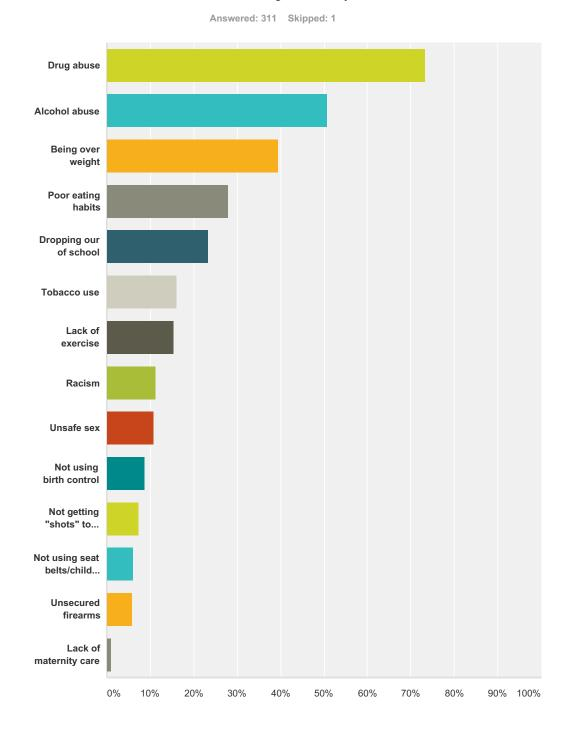
SurveyMonkey

Tri-County Community Themes and Strengths Survey



wer Choices	Responses	
Mental health problems	52.90%	
Cancers	37.74%	
Domestic violence	31.29%	
Aging problems (e.g. arthritis, health/vision loss, etc)	26.45%	
Heart disease and stroke	24.19%	
Child abuse/neglect	23.23%	
Diabetes	15.81%	
Teenage pregnancy	11.94%	
High blood pressure	10.32%	
Suicide	9.68%	
Motor vehicle crash injuries	8.39%	
Respiratory/lung disease	8.06%	
Dental problems	7.74%	
Sexually transmitted disease	6.45%	
Homicide	3.87%	
Rape/sexual assault	3.87%	
Firearm related injuries	3.55%	
Infectious Diseases (e.g. hepatitis, TB, etc)	2.58%	
HIV/AIDS	1.61%	
Infant death	1.29%	
Terrorist activities	1.29%	
I Respondents: 310		

Q3 In the following list, what do you think are the three most important "risky behaviors" in our community? (Those behaviors which have the greatest impact on overall community health). Choose 3.



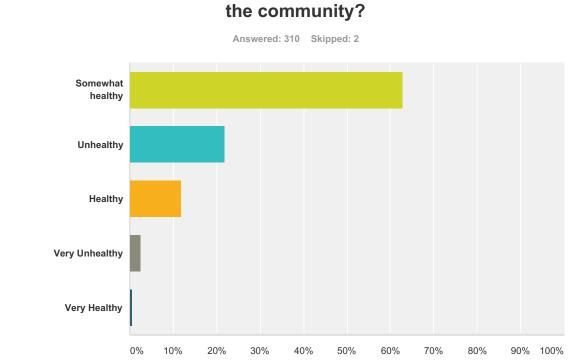
 Answer Choices
 Responses

 Drug abuse
 73.31%
 228

Tri-County Community Themes and Strengths Survey

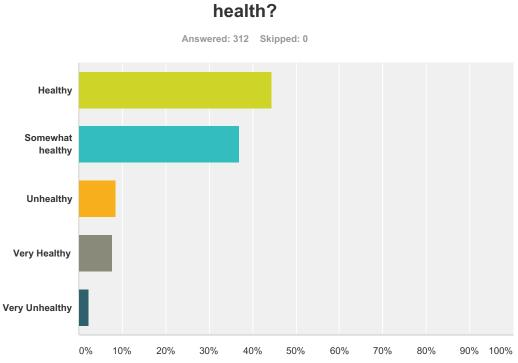
SurveyMonkey

Alcohol abuse	50.80%	158
Being over weight	39.55%	123
Poor eating habits	27.97%	87
Dropping our of school	23.47%	73
Tobacco use	16.08%	50
Lack of exercise	15.43%	48
Racism	11.25%	35
Unsafe sex	10.93%	34
Not using birth control	8.68%	27
Not getting "shots" to prevent disease	7.40%	23
Not using seat belts/child safety seats	6.11%	19
Unsecured firearms	5.79%	18
Lack of maternity care	0.96%	3
Total Respondents: 311		



Answer Choices	Responses	
Somewhat healthy	62.90%	195
Unhealthy	21.94%	68
Healthy	11.94%	37
Very Unhealthy	2.58%	8
Very Healthy	0.65%	2
Total		310

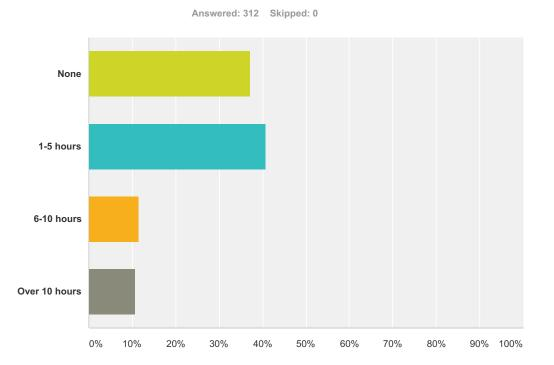
Q4 How would you rate the overall health of the community?



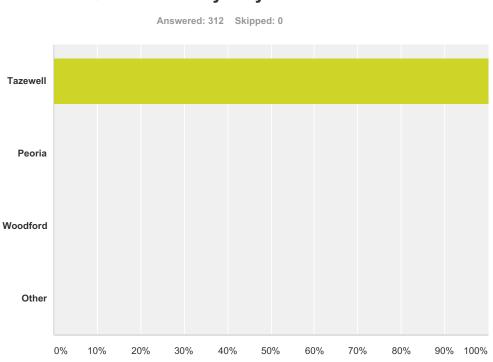
Q5 How would you rate your own personal health?

Answer Choices	Responses	
Healthy	44.55%	139
Somewhat healthy	36.86%	115
Unhealthy	8.65%	27
Very Healthy	7.69%	24
Very Unhealthy	2.24%	7
Total		312

Q6 Approximately how many hours per month do you volunteer your time to community service? (e.g., schools, voluntary organizations, churches, hospitals, etc.)



Answer Choices	Responses	
None	37.18%	116
1-5 hours	40.71%	127
6-10 hours	11.54%	36
Over 10 hours	10.58%	33
Total		312

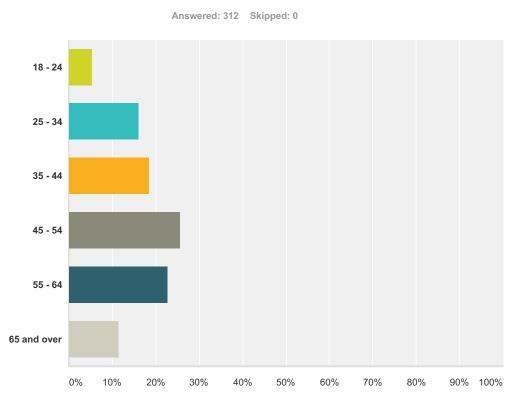


Q7 What county do you live in?

Answer Choices	Responses	
Tazewell	100.00%	312
Peoria	0.00%	0
Woodford	0.00%	0
Other	0.00%	0
Total		312

Q8 Zip code where you live:

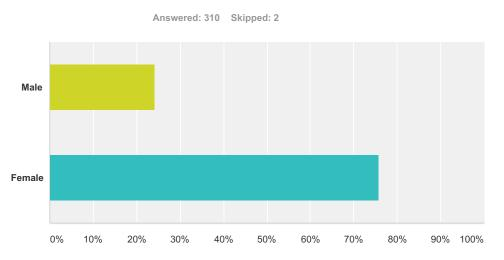
Answered: 304 Skipped: 8



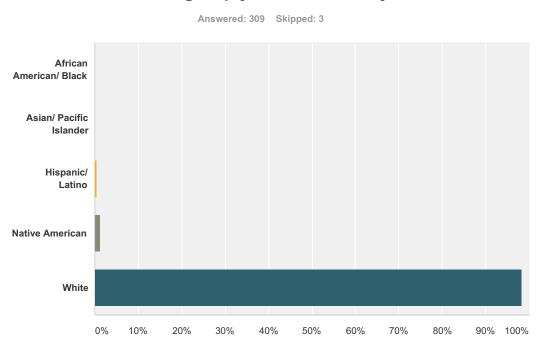
Q9 Age:

Answer Choices	Responses	
18 - 24	5.45%	17
25 - 34	16.03%	50
35 - 44	18.59%	58
45 - 54	25.64%	80
55 - 64	22.76%	71
65 and over	11.54%	36
Total		312

Q10 Gender:



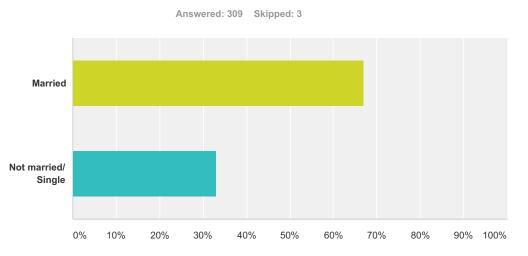
Answer Choices	Responses	
Male	24.19%	75
Female	75.81%	235
Total		310



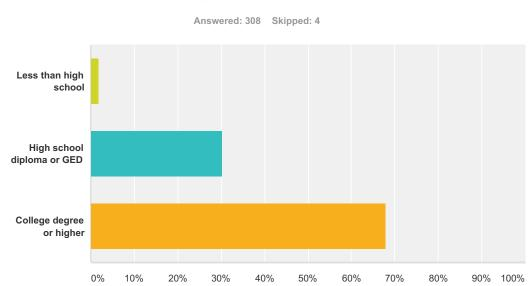
Answer Choices Responses 0 0.00% African American/ Black 0.00% 0 Asian/ Pacific Islander 0.32% 1 Hispanic/ Latino 1.29% 4 Native American 98.38% 304 White Total 309

Q11 Ethnic group you most identify with:



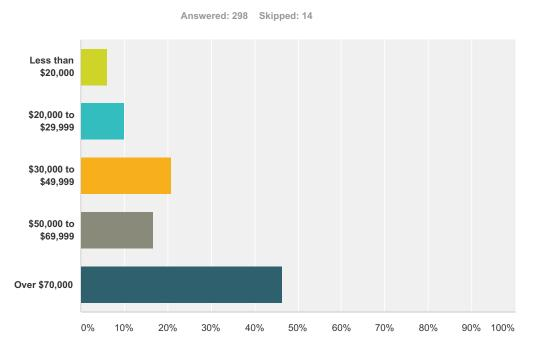


Answer Choices	Responses	
Married	66.99%	207
Not married/ Single	33.01%	102
Total		309



Answer ChoicesResponsesLess than high school1.95%6High school diploma or GED30.19%93College degree or higher67.86%209Total308308

Q13 Education:

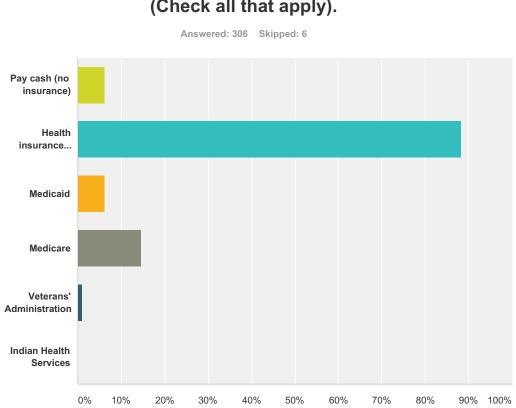


Q14 Household income:

Answer Choices	Responses	
Less than \$20,000	6.04%	18
\$20,000 to \$29,999	10.07%	30
\$30,000 to \$49,999	20.81%	62
\$50,000 to \$69,999	16.78%	50
Over \$70,000	46.31%	138
Total		298

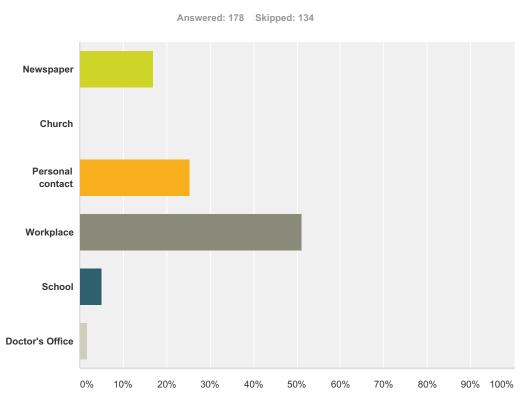
Q15 How many people reside in your household?

Answered: 307 Skipped: 5



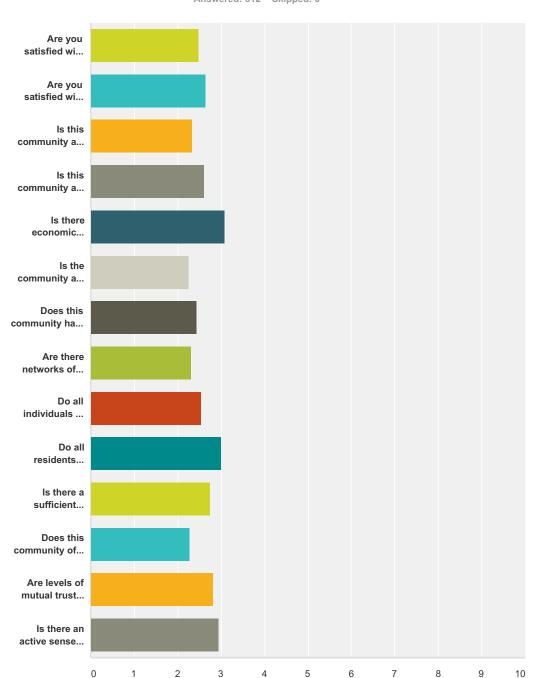
Q16 How d	d nok ok	ay for y	your	health	care?
	(Check a	all that	appl	y).	

nswer Choices		
Pay cash (no insurance)	6.21%	19
Health insurance (e.g., private insurance, Blue Shield, HMO)	88.24%	270
Medicaid	6.21%	19
Medicare	14.71%	45
Veterans' Administration	0.98%	3
Indian Health Services	0.00%	0
otal Respondents: 306		



Q17 How did ye	ou learn about this survey?
----------------	-----------------------------

Answer Choices	Responses	
Newspaper	16.85%	30
Church	0.00%	0
Personal contact	25.28%	45
Workplace	51.12%	91
School	5.06%	9
Doctor's Office	1.69%	3
Total		178



Q18 Quality of Life

Answered: 312 Skipped: 0

	Strongly Yes	Yes	Neutral	No	Strongly No	Total	Weighted Average
Are you satisfied with the quality of life in our community? (Consider your sense of safety, well being, participation in community life and associations, etc.)	10.46% 32	50.65% 155	21.57% 66	14.71% 45	2.61% 8	306	2.48
Are you satisfied with the health care system in the community? (Consider access, cost, availability, quality, and options in health care).	13.31% 41	40.58% 125	20.13% 62	19.81% 61	6.17% 19	308	2.65

Tri-County Community Themes and Strengths Survey

SurveyMonkey

Is this community a good place to raise children? (Consider school quality, day care, after school programs, recreation, etc.)	16.13% 50	46.77% 145	27.10% 84	7.42%	2.58% 8	310	2.34
Is this community a good place to grow old? (Consider elder-friendly housing,	10.29%	45.66%	23.15%	15.76%	5.14%		
transportation to medical services, churches, shopping; elder day care, social support for the elderly living alone, meals on wheels, etc.)	32	142	72	49	16	311	2.60
Is there economic opportunity in the community? (Consider locally owned and operated business, jobs with career growth, job training/ higher education opportunities, affordable housing, reasonable commute, etc.)	5.79% 18	25.72% 80	31.51% 98	28.30% 88	8.68% 27	311	3.08
Is the community a safe place to live? (Consider residents' perceptions of safety in the home, the workplace, schools, playgrounds, parks and the mall. Do neighbors know and trust one another? Do they look out for one another?	15.38% 48	54.49% 170	20.83% 65	7.37% 23	1.92% 6	312	2.26
Does this community have clean air and clean water? (Consider auto emissions, mass transit, car pooling, water quality, public policy and state/county legislation).	14.52% 45	49.68% 154	18.39% 57	12.58% 39	4.84% 15	310	2.44
Are there networks of support for individuals and families (neighbors, support groups, faith community outreach, agencies, organizations) during times of stress and need?	13.55% 42	52.90% 164	23.55% 73	7.74% 24	2.26% 7	310	2.32
Do all individuals and groups have the opportunity to contribute to and	9.97%	45.02%	27.97%	13.83%	3.22%		
participate in the community's quality of life?	31	140	87	43	10	311	2.55
Do all residents perceive that they- individually and collectively- can make the community a better place to live?	6.45% 20	21.94% 68	41.61% 129	24.52% 76	5.48% 17	310	3.01
Is there a sufficient number of health and social services in the community?	8.36% 26	39.87% 124	25.72% 80	20.58% 64	5.47% 17	311	2.75
Does this community offer a variety of stores convenient to meet daily needs? (Consider grocery, pharmacy, fuel, and clothing)	24.12% 75	45.34% 141	12.54% 39	15.11% 47	2.89% 9	311	2.27
Are levels of mutual trust and respect increasing among community partners as they participate in collaborative activities to achieve shared community goals?	9.03% 28	27.42% 85	40.65% 126	18.39% 57	4.52% 14	310	2.82
Is there an active sense of civic responsibility and engagement, and of civic	7.14%	25.32%	37.34%	25.32%	4.87%		
pride in shared accomplishments?	22	78	115	78	15	308	2.95

Q19 Comments:

Answered: 49 Skipped: 263